PT-400 Heavy Duty, Amplified Output Pressure Transducer





The PT-400 offers high accuracy and reliability over a wide range of pressures. The small size, integrated electronics, wide operating temperature range, ATEX and IECEx approval, and durability, make the PT-400 the perfect instrument for static and dynamic pressure measurements with an amplified output signal.

Features

- Available ranges from 0 10,000 psi
- Standard Outputs: 4-20 mA, 0-5 VDC, 0-10 VDC, RS-485
- High overpressure capability
- Zero and Span adjustments
- cCSAus hazardous location approved
- ATEX Approved
- IECEx Approved



```
Find Quality Products Online at:
```

www.GlobalTestSupply.com

Built For Reliability In Tough Applications

Ideal For Extreme Vibration

In the world of heavy industry, there's a lot of big machines that can produce powerful vibrations. Big pumps, drilling rigs, large engines, you name it! The PT-400 is built for durability in these tough applications.

To ensure maximum reliability, we zero-in on the details - like using the best steel and the strongest laser welds. We carefully tie all wires down using a variety of methods. All soldering is done by IPC J-STD-001 certified technicians. We even fill the entire housing with industrial potting to dampen vibrations.

Can Take The Shock

That tough build is good for more than just vibration. The PT-400 handles shock well, too. That's important in environments where things like water hammer or plain and simple rough handling are commonplace.

Global Hazardous Area Certifications

The PT-400 is certified compliant with Class 1, Zone 0 requirements in North America, ATEX in Europe, and IECEx for just about anywhere else. So it's ideal for markets like the Oil & Gas or Water & Wastewater industries that deal with flammable gases.

2 Week Lead Time For Configured Models

We stock a variety of commonly configured PT-400 models that ship as you order. But if these won't do and you need a unique version, we'll build it quick - typically in just 2 weeks.





www.GlobalTestSupply.com



Typical Applications

The PT-400 is perfect for a variety of applications - anywhere durability is a concern. It's ideally suited for the following:

- Fracking
- Acidizing
- Cementing
- Wellhead pressure
- Pump monitoring
- Wastewater treatement

- Gas compressors
- Engine compression
- Gas pressure chambers
- Tank level
- Chemical processing

ARTICLE: When To Use Heavy Duty Pressure Transducers

Not sure if you need the robust design of the PT-400? It's a valid concern. Perhaps this article will help. Scan the QR code to the right to read about the difference between light duy and heavy duty pressure transducers, and when to use each.



VIDEO TUTORIAL: How To Install A Threaded Pressure Transducer



Installing pressure transducers isn't complicated, but it is critical. This video will help you do it right:



APG


Find Quality Products Online at:

www.GlobalTestSupply.com

PT-400 Specifications







*Overall length may vary depending on process connection.

I Performance

- Accuracy (linearity & hysteresis): ±0.25% of full scale (BFSL)
- Standard Pressure Ranges: 0 10,000 psi
- Stability One Year Zero Drift: 17-4 / 316L: <±0.5% FS
- Overpressure: 2x full scale
- Burst Pressure: up to 3x full scale or limit of process connection
- Frequency Response: Less than 5ms

Connectivity

• Output:

4-20 mA (2 wire, loop-powered) 0-5 VDC, 0-10 VDC (non-isolated 3 wire) Modbus/RTU (RS-485) with temp. output

尺 Environmental

- Standard Compensated Temp.: -17° to 54°C (0° to 130°F)
- Storage Temp: -40° to 82° C (-40° to 180°F)
- Operating Temp: -40° to 85° C (-40° to 185° F)

🔌 Physical

- Weight: 10 oz. (283 g) typical
- Wetted Materials: 17-4 SS, 316L SS

Electrical

- Supply Voltage: 4-20 mA, 0-5 VDC: 9-28 VDC 0-10 VDC: 12.5-28 VDC Modbus/RTU (RS-485): 9-28 VDC
- Electrical Connection: Pigtail with cable or connector
- Electrical Protection: Protected against reverse polarity, surge per IEC 61000-4-5

Certification

- CSA/cCSAus Contract #237484
 Ambient: -40° to 85°C
 Max. Working Pressure: 10,000 psi
 - 0-5 VDC, 0-10 VDC, 4-20mA
 - IS: Class I, Div. 2, Groups C & D; Ex nL IIB T4 - Class I, Zone 2; AEx nL IIB T4
 - Class I, 20 4-20 mA
 - IS: Class I, Div. 1, Groups C & D; Ex ia IIB T4
 - Class I, Zone 0; AEx ia IIB T4
- ATEX
 - 4-20 mA
 - Ex II 1G Ex ia IIB T4 Ga
- IECEx
 - 4-20 mA - Ex ia IIB T4 Ga



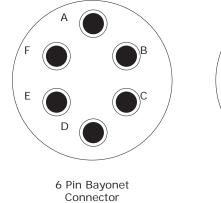
Find Quality Products Online at:

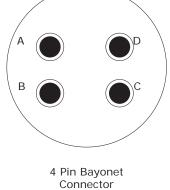
www.GlobalTestSupply.com

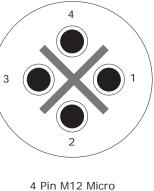
DOV AJ 2/01/7016

PT-400 Pin Out Table

		4-20 mA	0-5 VDC	0-10 VDC	RS-485
6-Pin Bayonet	А	+ Excitation	+ Excitation	+ Excitation	+ Excitation
	В	- Excitation	+ Output	+ Output	- Excitation
	С	N/C	- Output	- Output	N/C
	D	N/C	- Excitation	- Excitation	B (Tx-)
	E	N/C	N/C	N/C	A (Tx+)
	F	N/C	N/C	N/C	Case GND
-					
	Α	+ Excitation	+ Excitation	+ Excitation	N/A
L let	В	- Excitation	+ Output	+ Output	N/A
4-Pin Bayonet	С	N/C	- Output	- Output	N/A
	D	N/C	- Excitation	- Excitation	N/A
4-Pin M12	1	+ Excitation	+ Excitation	+ Excitation	+ Excitation
	2	- Excitation	+ Output	+ Output	A (Tx+)
	3	N/C	- Output	- Output	- Excitation
	4	N/C	- Excitation	- Excitation	B (Tx-)
Pigtail	Red	+ Excitation	+ Excitation	+ Excitation	+ Excitation
	Grn	N/C	+ Output	+ Output	В (Тх-)
	Wht	N/C	- Output	- Output	A (Tx+)
	Blk	- Excitation	- Excitation	- Excitation	- Excitation
	Shld	Ground	Ground	Ground	Ground







4 Pin M12 Micro Connector



Find Quality Products Online at:

www.GlobalTestSupply.com

Common Model Configurations

1/2" NPTM with 5 ft cable, 1/4" NPTM Process Connection

Model Number	Model Description
PT-400-L1-15-PSIA-E19-5-P0-N0-M1-S0	4-20 mA Output, 0-15 PSI, Absolute Pressure Reference, Standard Temp.
PT-400-L1-5-PSIG-E19-5-P0-N0-M1-S0	4-20 mA Output, 0-5 PSI, Gauge Pressure Reference, Standard Temp.
PT-400-L1-15-PSIG-E19-5-P0-N0-M1-S0	4-20 mA Output, 0-15 PSI, Gauge Pressure Reference, Standard Temp.
PT-400-L1-30-PSIG-E19-5-P0-N0-M1-S0	4-20 mA Output, 0-30 PSI, Gauge Pressure Reference, Standard Temp.
PT-400-L1-50-PSIG-E19-5-P0-N0-M1-S0	4-20 mA Output, 0-50 PSI, Gauge Pressure Reference, Standard Temp.
PT-400-L1-100-PSIG-E19-5-P0-N0-M1-S0	4-20 mA Output, 0-100 PSI, Gauge Pressure Reference, Standard Temp.
PT-400-L1-200-PSIG-E19-5-P0-N0-M1-S0	4-20 mA Output, 0-200 PSI, Gauge Pressure Reference, Standard Temp.
PT-400-L1-300-PSIG-E19-5-P0-N0-M1-S0	4-20 mA Output, 0-300 PSI, Gauge Pressure Reference, Standard Temp.
PT-400-L1-500-PSIG-E19-5-P0-N0-M1-S0	4-20 mA Output, 0-500 PSI, Gauge Pressure Reference, Standard Temp.
PT-400-L1-1000-PSIS-E19-5-P0-N0-M1-S0	4-20 mA Output, 0-1000 PSI, Sealed Gauge Pressure Reference, Standard Temp.
PT-400-L1-5000-PSIS-E19-5-P0-N0-M1-S0	4-20 mA Output, 0-5000 PSI, Sealed Gauge Pressure Reference, Standard Temp.
PT-400-L1-10000-PSIS-E19-5-P0-N0-M1-S0	4-20 mA Output, 0-10000 PSI, Sealed Gauge Pressure Reference, Standard Temp.

PT-400 Accessories

Please order separately, by part number.

Description	Part Number
4 pin bayonet mating connector (E3) Connector Only	509010
4 pin bayonet mating connector (E3) with 2 ft cable (L1, L3, L10 only)	509010-1002
4 pin bayonet mating connector (E3) with 5 ft cable (L1, L3, L10 only)	509010-1005
4 pin bayonet mating connector (E3) with 10 ft cable (L1, L3, L10 only)	509010-1010
4 pin bayonet mating connector (E3) with 25 ft cable (L1 only)	509010-1025
4 pin bayonet mating connector (E3) with 50 ft cable (L1 only)	509010-1050
6 pin bayonet mating connector (E17) Connector only	509120
6 pin bayonet mating connector (E17) with 2 ft cable	509120-1002
6 pin bayonet mating connector (E17) with 10 ft cable	509120-1010
6 pin bayonet mating connector (E17) with 25 ft cable	509120-1025
6 pin bayonet mating connector (E17) with 50 ft cable	509120-1050
4 pin female micro connector (M12) mating connector (E4) Field wireable	509087
4 pin female micro connector (M12) mating connector (E4) with 2 m molded cable	135407-0002
4 pin female micro connector (M12) mating connector (E4) with 5 m molded cable	135407-0005

APG

Find Quality Products Online at:

www.GlobalTestSupply.com

Model Configuration Options Model Number: PT-400 -

С

D

A. Operation / Output

- 🗆 L1 📥 4 - 20 mA output
- 0 5 VDC output □ L3
- □ L10 0 - 10 VDC output

Modbus

□ L5 RS-485 (Modbus/RTU), 4-wire Pressure reading only (Approvals Pending)

□ L31 RS-485 (Modbus/RTU), 4-wire Level calculations, tank volume (Approvals Pending)

B. Common Pressure Ranges - PSI*

□ 5	□ 50	□ 200	□ 1000	□ 5000
□ 15	□ 60	□ 300	□ 2000	□ 10000
□ 30	□ 100	□ 500	□ 3000	

*Other ranges available. Please consult factory.

А

В

C. Units of Measure

🗆 psi 🔺	🗆 bar	🗆 kPa	□ kgcm²	□ fsw

D. Pressure Type

- \square **A** Absolute (\leq 500 psi)
- \Box **S**^{\blacktriangle} Sealed (\geq 500 psi)
- □ **G** Gauge (≤ 500 psi)
- □ **CG** Compound Gauge (≤ 500 psi)
- □ V VAC

E. Electrical Connection

- 4 pin bayonet (PT 1H-8-4P or equiv.) □ E3
- 4 pin M12 micro connector. □ **E4**
- □ E5 ▲ Pigtail with cable (specify cable length below)
- □ **E6** 4 pin per DIN 43650, short can (mating connector included)
- □ E17 6 pin bayonet (PT02E-10-6P) short can
- □ E18 1/2 in NPTM with 6 in flying leads, short can
- □ E19 1/2 in NPTM with cable, short can
- □ E36 1/2 in NPTM with 6 in flying leads, long can
- 1/2 in NPTM with cable, long can □ E38
- 4 pin per DIN 43650 w/Solderless screw, long can □ E39 (mating connector included)
- □ E45 4 pin minifast Turck

Note: Mating connectors sold separately unless noted.

This option is standard

F. Electrical Cable Length

Н

1

G

Number represents cable length, in 5-ft increments, included on E5, E19, & E38 options. (ex. E5-10 equals pigtail, 10 ft cable)

G. Process Connection

- □ P0▲ 1/4 - 18 NPTM, 316L SS
- 1/2 14 NPTM □ **P1**
 - 17-4 SS above 500 psi; 316L SS below 500 psi
- □ P5 1/4 - 18 NPTF
- 17-4 SS above 500 psi; 316L SS below 500 psi 1/2 NPTF
- 17-4 SS above 500 psi; 316L SS below 500 psi
- (F-250C, Autoclave female)
- □ **P30** (M-250C, Autoclave male)
- 1 1/2 in. tri-clover with 3/4 in. diaphragm □ **P38** Available on ranges below 500 psi, 316L SS
- 1 1/2 in. NPTM flushmount w/ 1/2in. diaphragm Available on ranges below 5K, 316L SS

H. Accuracy

1-5,000 PSI

- □ **N0*** ±0.25%
- □ N1* ±0.25% with NIST certification
- □ N2 ±0.1% with NIST certification

*Note: ±0.25% available at 10,000 psi for 4-20 mA output only.

10.000 PSI

- □ **N12** ±0.5%
- □ N13 ±0.5% with NIST certification

I. Materials

- □ M1[▲] 316L SS (available on ranges up to 5,000 psi)
- □ M2 17-4 SS (available on ranges > 200 psi)

J. Temperature

- □ S0[▲] Standard: 0° - 130°F (-17° - 54°C)
- Extended: -40° 180°F (-40° 82°C) □ S1
- □ S4 Extended: 0° - 185°F (-17° - 85°C)



Find Quality Products Online at:

www.GlobalTestSupply.com

sales@GlobalTestSupply.com

□ **P6**

Е

F

- H.P. SnoTrik female □ **P9**
 - H.P. SnoTrik male

□ P52

PT-400 Heavy Duty Pressure Transducer

Built for Harsh Conditions in Hazardous Locations

Not all pressure measurements are simple. Changing weather, hazardous environments, intense shock, and severe vibration can all wreak havoc on a pressure transducer.

The PT-400 heavy duty pressure transducer lives for these types of applications. It was built with havoc in mind.

Laser Welded Construction

- Pressure Tested Welds
- Built for Shock & Vibration
- No Leaks

Fully Sealed Electronics

- Fully potted inside
- Cushions shock & vibration
- 2nd layer of protection for moisture & dust

Built-In Surge and Lightning Protection

- Protection built right into the sensor
- IEC 61000-4-5 compliant





Adjustable Zero & Span

• Sealed access points

• Zero & span adjustment screws inside

Global Hazardous Location Certifications

Class 1, Div 1/Zone 0 for North
 America

• ATEX & IECEx for global use

Find Quality Products Online at:

www.GlobalTestSupply.com